

# Culturally and Linguistically Diverse

Communities of Penrith City LGA





Overseas-born and non-English speaking residents can have different demographic characteristics from the overall population.

Understanding the unique needs and strengths of these residents allows for effective identification of the best way to focus support and resources.



# **Community wellbeing**

Findings from Penrith City Council's Community Wellbeing Survey (2022) revealed the following for residents from Culturally and Linguistically Diverse backgrounds:

Less likely to feel able to provide basic needs for their family (90% compared to 97% for total population) More likely to desire greater work hours than currently undertaken (26% compared to 10% of the total population)

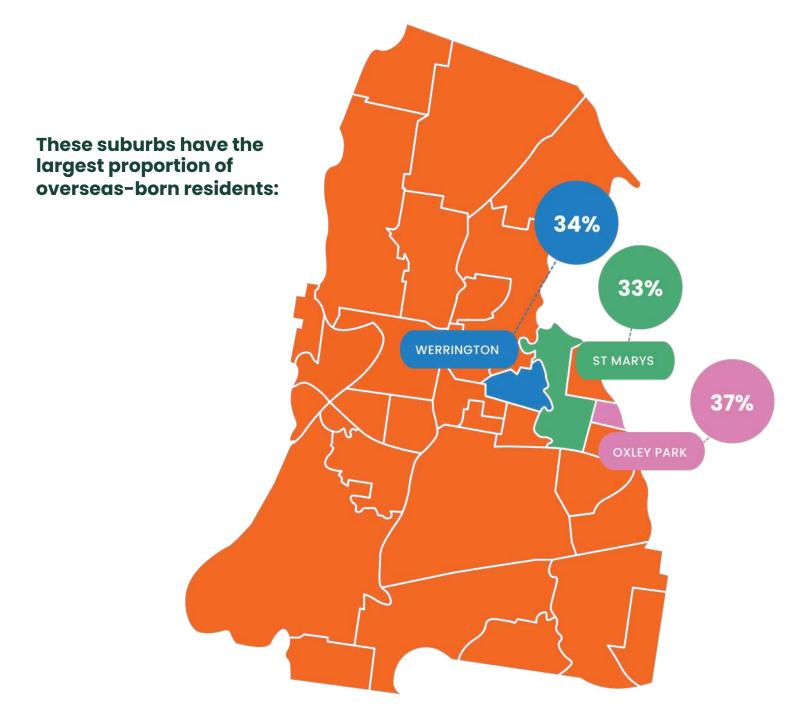
Less likely to have participated in social activities (93% compared to 98% for total population)

Less likely to agree with the statement that they can get help from friends, family or neighbours when needed Have less support by others (outside their home) in times of crisis through emotional support, advice, emergency food/money, help in maintaining family or work responsibilities.

Who are our culturally and linguistically diverse communities?

#### Location

23% of Penrith City LGA's residents are born overseas, increasing 1.7% since 2016.



# **Birthplace**

Penrith City LGA is home to strong, diverse communities from all over the world.

United

**Philippines** 



Since 2016, the fastest growing/ emerging birthplaces in Penrith City LGA are:





India



**Philippines** 

0.4% 0.2%



Nepal

The top five non-Australian birthplaces of **Penrith City LGA** residents in 2021 were:



#### **Arrival**

Of Penrith City LGA's overseas-born residents:

60% came to Australia since 1991. Penrith City LGA has a relatively settled community of migrants, with

38%

of overseas-born residents arriving before 1981.




# Proficiency in English

of Penrith City LGA residents only speak English (decreasing by 3% since 2016)

20%
speak another language other than English (increasing by 2.8% since 2016)

Since 2016, there has been a slight growth in residents who have poor English proficiency.

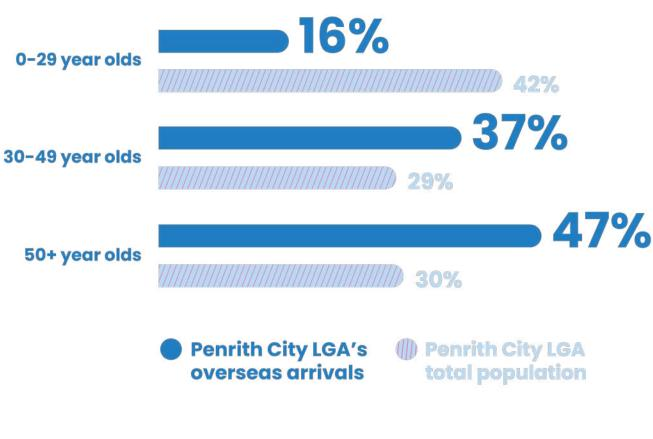
2% speak another language, but do not speak English well (increasing by 0.3% since 2016)



#### Age

When compared to Penrith City LGA's total population, Penrith City LGA's overseas arrivals are older.





In particular, 0-19 year olds account for 27% of Penrith City LGA's total population, but only 7% of overseas arrivals, indicating that most young Penrith City LGA residents are born in Australia

#### Households

 Overseas-born residents in Penrith City LGA  Non-English speaking residents of Penrith City LGA Penrith City LGA

In Penrith City LGA, most overseas-born residents lived in couple households with children, as either parents or children. This is reflective of the age structure of this group.

Couples with children

54% 67% 35% Couples without children

23% 15% 21% One parent families

10% 10% 14%

Lone Person 9% 5% 21% Group Households 2% 2% 3%

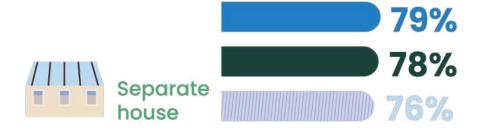


How do our culturally and linguistically diverse communities live?

# Housing

The majority of culturally and linguistically diverse residents predominantly live in separate houses.

- Overseas-born residents in Penrith City LGA
- Non-Englishspeaking residents in Penrith City LGA
- Penrith City LGA

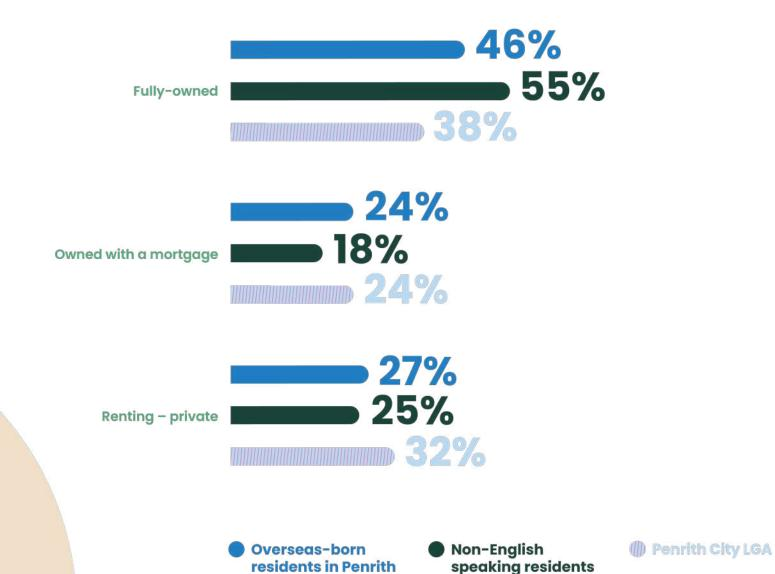






# Housing

The majority of culturally and linguistically diverse residents predominantly own their homes with a mortgage.



City LGA

of Penrith City LGA

What do our culturally and linguistically diverse communities do?

#### Education Fewer of our overseas-born 48% 14% residents attend an educational institution. **Penrith City LGA** of Penrith City (total population) LGA's overseasborn residents However, a larger **Vocational institutions** University proportion attended vocational institutions 2.9% 4.2% 3.5% 2.7% or university. Penrith City LGA's **Penrith City LGA** overseas-born residents (total population)

### **Employment**

Participation in the labour force and unemployment rate is similar to the overall population. The unemployment rate is higher for this cohort compared to Penrith City LGA's general population

**5.3%** unemployed

4.6%
Penrith City LGA



Overseas-born residents aged 15+ are in the labour force, meaning they were either employed or unemployed but looking for work

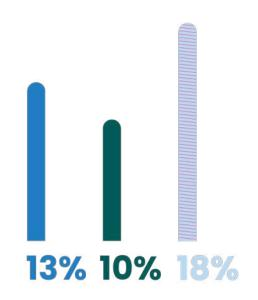
Penrith City LGA's general population in the labour force

60%

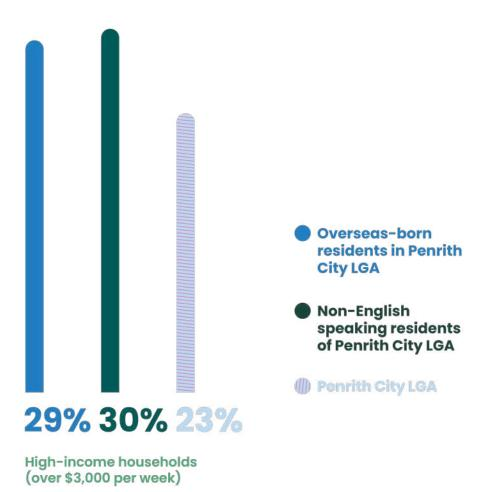
62%

#### Household income

Penrith City LGA's overseas-born and non-English speaking residents live in households with higher income levels than the overall population of Penrith City LGA.



Low-income households (below \$800 per week)



#### **Unpaid Care**

Our culturally and linguistically diverse residents are providing unpaid care to children – both their own and those of others.

Unpaid care to their own children

50



Overseas-born residents

Non-English speaking residents

Unpaid care to their own as well as others' children

0.4% 0.5%





#### **More information**

This community profile is part of a suite of resources. See Penrith City Council's <u>Community Profile</u> for more resources like this.

Note: Much of the content of this report has been sourced from .id – informed decisions. Some of the .id sourced content is a derivative of Australian Bureau of Statistics (ABS) data.

Note: Unless otherwise stated, data from 2021.