

Low-income households

Communities of Penrith City LGA





We recognise that there are barriers to living well for low-income households.

Understanding Penrith City LGA's low-income households is important to understand the needs of our whole community. Low-income households' demographic characteristics and living arrangements can differ significantly from the wider population.

For the purposes of this report, low-income households sit in the lowest quintile, the bottom 20% of equivalised incomes, using Australia as the total population. The low-income range includes households under \$500 per week.

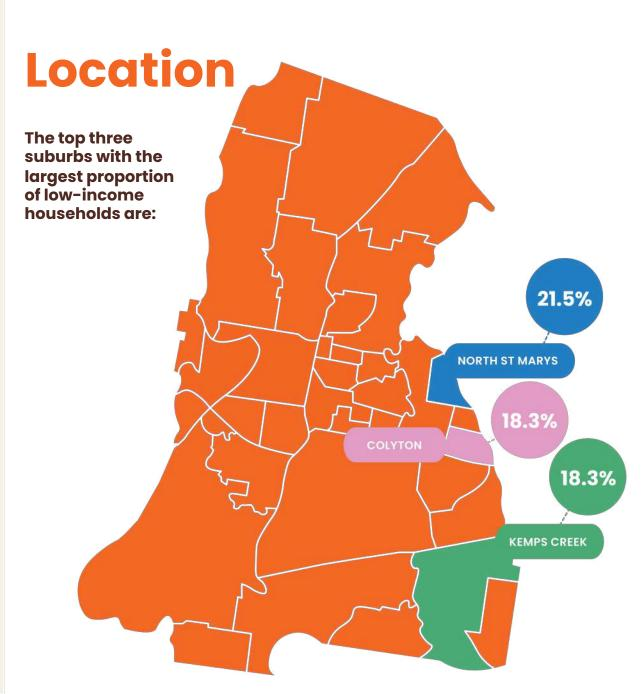
It is important to know what these households look like so we can provide the best possible support. This cohort is often the focus of local, state and federal government strategies and policies aimed at providing support to those with limited means.

Who are our residents living in low-income households?

Population

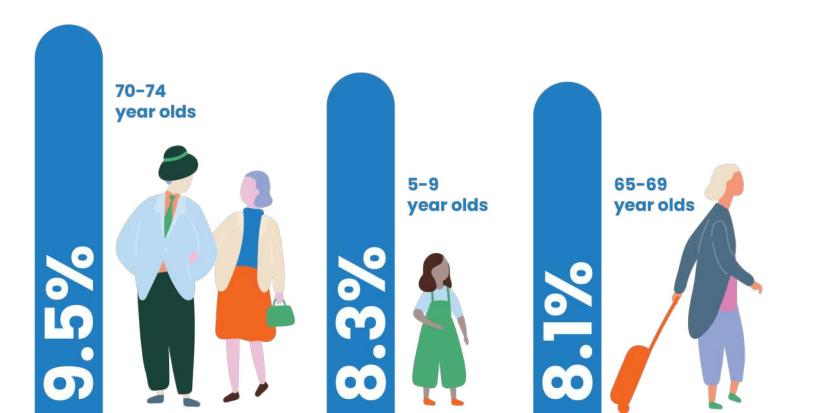
11%



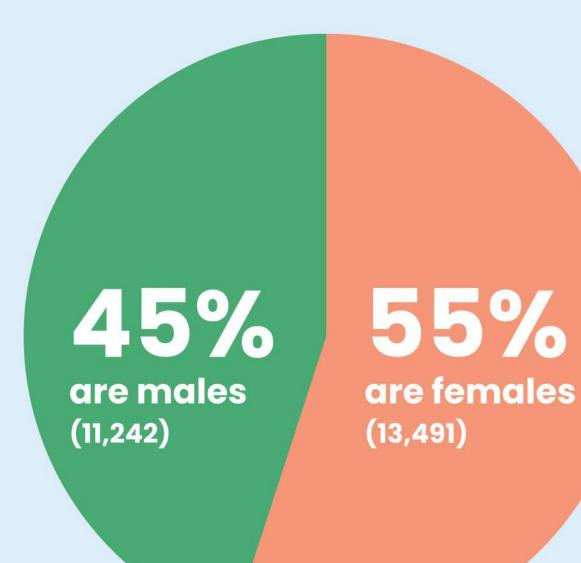




People in Penrith City LGA's low-income households are most likely to be:



More women are living in low-income households



This is similar to the Greater Sydney low-income profile, where 54% of people living in low-income households are female.

First Nations Communities

5%

of Penrith City LGA's total population are Aboriginal, Torres Strait Islanders or both (10,928 people).

18%

of Penrith City LGA's First Nations residents live in low-income households, this number has risen 8% since 2016.

This is

11%

higher compared to rest of the population.



Birthplace

29%

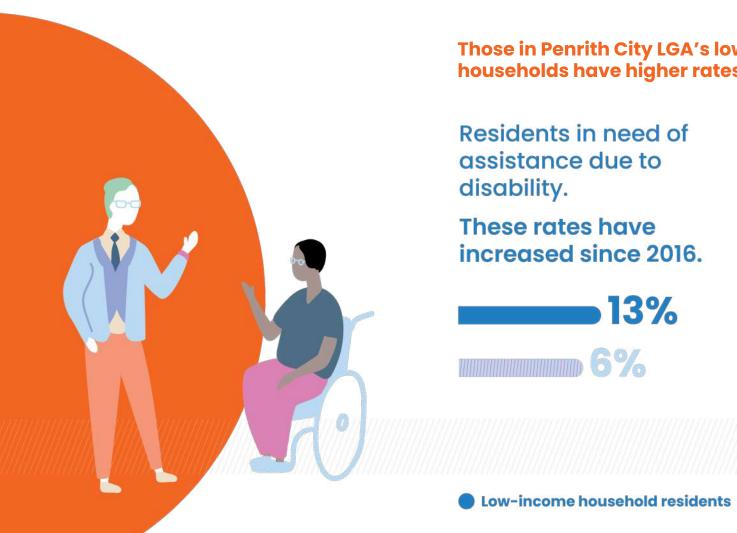
of Penrith City LGA's residents living in low-income households were born overseas.

Language

25%

use languages other than English at home, speaking English with varying proficiency.

Health



Those in Penrith City LGA's low-income households have higher rates of disability.

13%

Residents in need of assistance due to disability.

These rates have increased since 2016. Those in low-income households have higher rates of long-term health conditions.

Penrith City LGA

42%

28%

Households

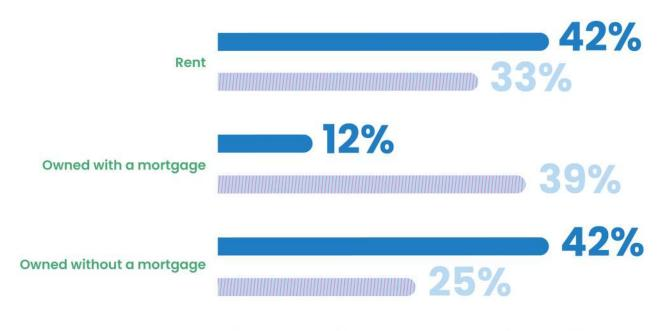
Low-income household residents

43% of residents in low-income households are living in lone person households.



How do our people in low-income households live?

Household tenure

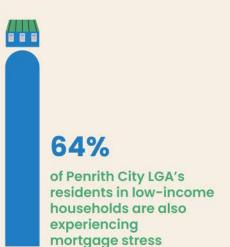


Low-income household residents Denrith City LGA

Of those renting, 16% rented social housing, while 26% rented privately.

Housing stress

Many people have mortgage and rental payments that exceed 30% of their income, an indicator of housing stress.

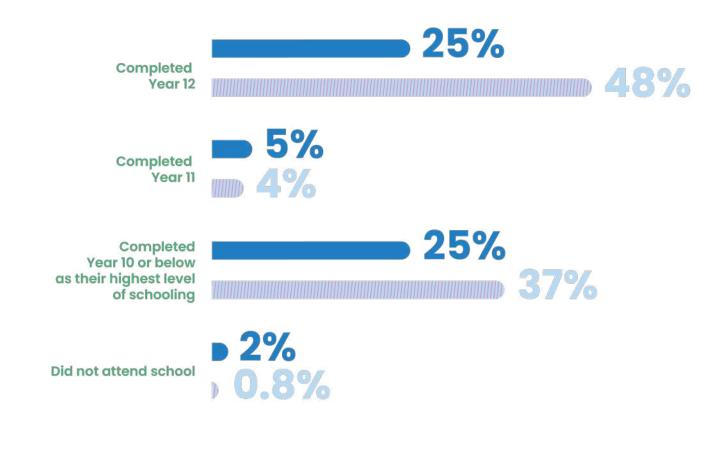


of Penrith

of Penrith City LGA experiences mortgage stress

What do our people in low-income households do?

Education




Residents who live in low-income households tend to experience lower levels of education compared to the total population.

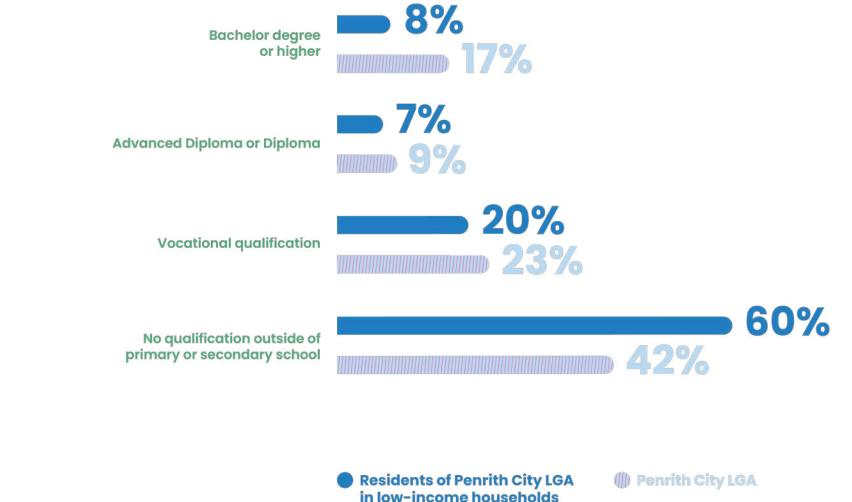
> Residents of Penrith City LGA in low-income households

Penrith City LGA

Education

Since 2016, the proportion of low-income households with a Bachelor degree or higher increased by 1.5%.





Employment

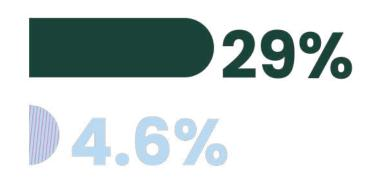
62%

22% of our residents in four in the labour force compared to of our residents in low-income

of Penrith City LGA residents in the labour force.

Of these, 72% are employed

During the COVID-19 pandemic, the proportion of those who were employed but away from work increased significantly.




Top 3 industries of employment for residents in low-income households



Disengagement

Those who are from Penrith City LGA's low-income households have significantly higher levels of disengagement from employment or education.



Residents in low-income households Penrith City LGA



These members of our community are much more likely to be living as lone-person households.

11%

of Penrith City LGA's population live in low-income households.

People in Penrith City LGA's low-income households are more likely to be under 15 or over 65.

77%

of low-income households in Penrith City LGA that are renting are experiencing rental stress.



More information

This community profile is part of a suite of resources. See Penrith City Council's <u>Community Profile</u> for more resources like this.

Note: Much of the content of this report has been sourced from .id – informed decisions. Some of the .id sourced content is a derivative of Australian Bureau of Statistics (ABS) data.

Note: Unless otherwise stated, data from 2021.