

#### Werrington Suburb

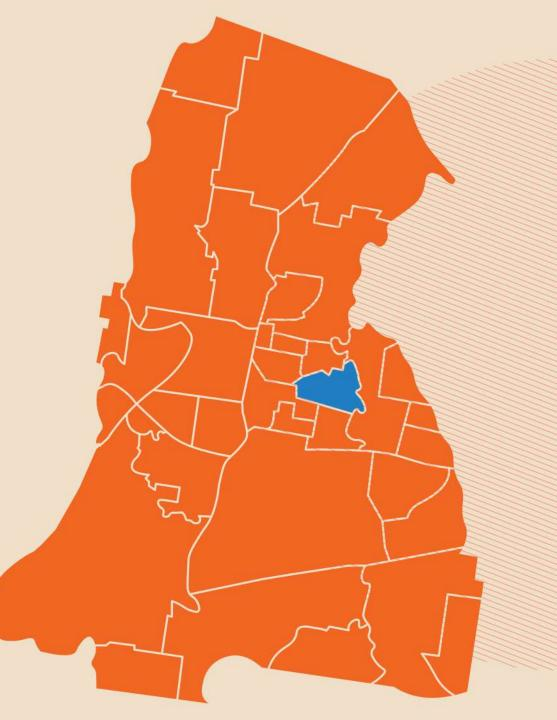




Werrington is an established suburb, anticipating change with future investment in health and education infrastructure. Residents of Werrington are increasingly engaged in higher education.


Over the last 5 years, there has been significant growth in the number of apartments and townhouses and an increase of couples with children calling Werrington home.

Werrington has a number of residents who require additional support to live well, with a number of people who rent social housing. Werrington faces some socioeconomic challenges, with a higher unemployment rate and a lower median household income than the Penrith City LGA average.



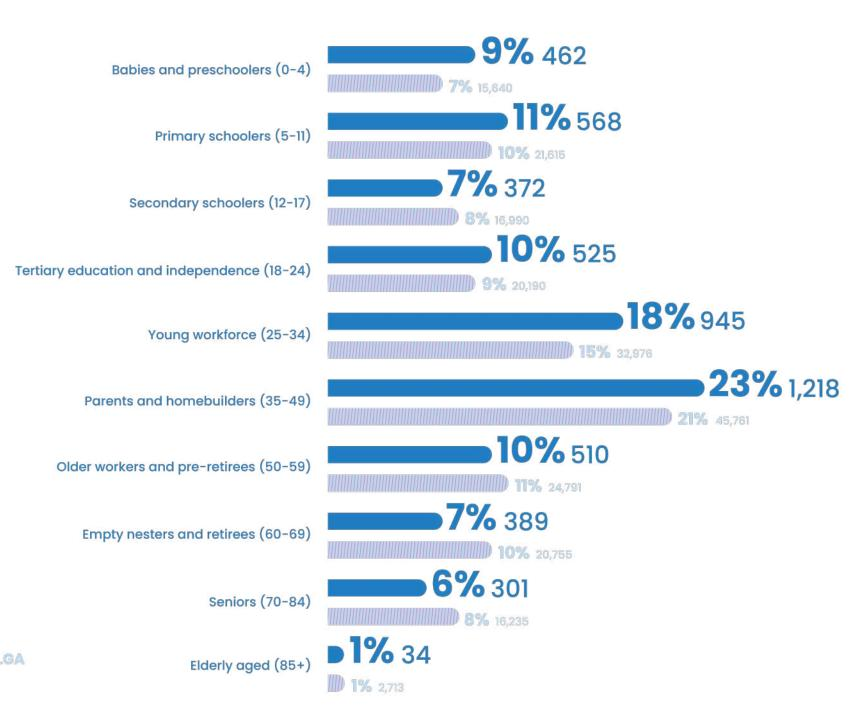
#### Who we are

### We are growing



Werrington is home to a younger population than the wider Penrith City LGA. The median age of those living in Werrington is 32, compared to the median age of 35 in the wider Penrith City LGA.





In Werrington, almost half (46%) Households of households are families. There are less couples without children than in the rest of the Penrith City LGA. Couples without One parent families 16% 323 Werrington Couples 17% 347 24% 482 30% 613 Lone with children 21% Penrith City LGA children 35% 20% Person

#### **Diversity**

## 5.1%

of Werrington population are Aboriginal and/or Torres Strait Islander, similar to the wider Penrith City LGA (5%).

# In Werrington, 34%


of residents were born outside of Australia, compared with **23%** in Penrith City LGA.

Top three countries of birth in Werrington:









31% speak a language other than English at home, compared to 20% of the wider Penrith City LGA population.

Werrington 🍈 Penrith City LGA

In Werrington, the top three languages other than English are:

> 2.6% Punjabi

3.6%

Filipino/ Tagalog 4%

Nepali

#### Health

There are over 12,000 people in the Penrith City LGA who need help in their day-to-day lives due to disability. A significant proportion of the community live with at least one long-term health condition.


Residents in need of assistance due to disability

**5.5%** 

5.5%

Residents with at least one long-term health condition

**30%** 




Werrington ()) Penrith City LGA

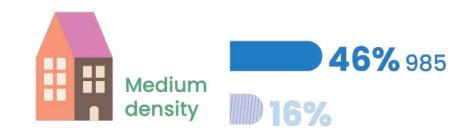
## How we live

## Housing

In Werrington, **59%** of residents live in medium and high-density housing. This is significantly higher than the overall Penrith City LGA (24%).

🛢 Werrington 🏼 🕕 Penrith City LGA










### What we do



#### **Education**

Completed Year 12 (or equivalent)

#### Werrington



48% of residents in the wider Penrith City LGA have completed Year 12 or equivalent (2021).

Obtained a university qualification

#### Werrington



17% of residents in the wider Penrith City LGA have obtained a university qualification (2021).

#### Employment and Income

The median household income is \$1,626, lower than that of the wider Penrith City LGA, \$1,866.

#### Employed



# Unemployed 7% 4.6%





#### The top three industries are:



## Werrington is transforming.

2

We are culturally diverse.

We are young and vibrant.

> We prodominantly live in medium and high-density housing.

We have a higher number of people who are unemployed than the wider Penrith City LGA.

We increasingly value education.



#### **More information**

This community profile is part of a suite of resources. See Penrith City Council's <u>Community Profile</u> for more resources like this.

Note: Much of the content of this report has been sourced from .id – informed decisions. Some of the .id sourced content is a derivative of Australian Bureau of Statistics (ABS) data.

Note: Unless otherwise stated, data from 2021.